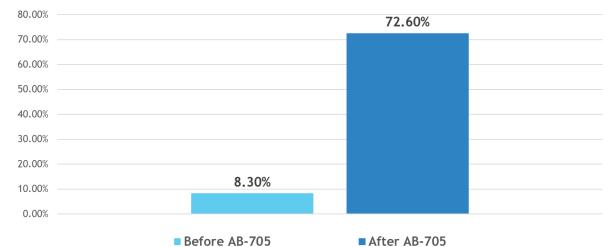
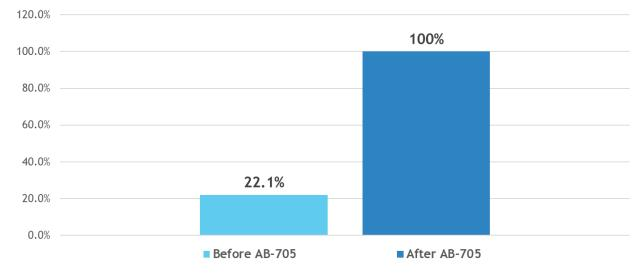


Getting on the Path AB-705 Research

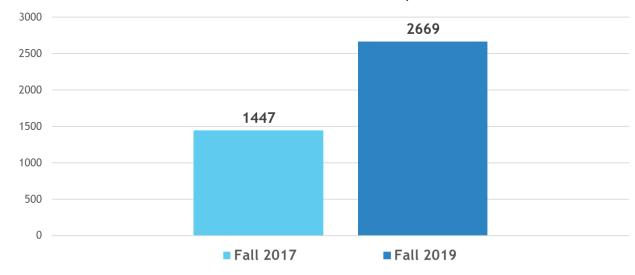
Transfer-Level Math Placement: The percentage of students placing into transfer-level math has increase from 8% to 72%.



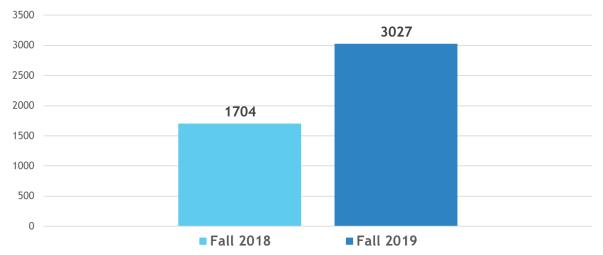
Transfer-Level English Placement: The percentage of students placing into transfer-level English has increase from 22% to 100%.



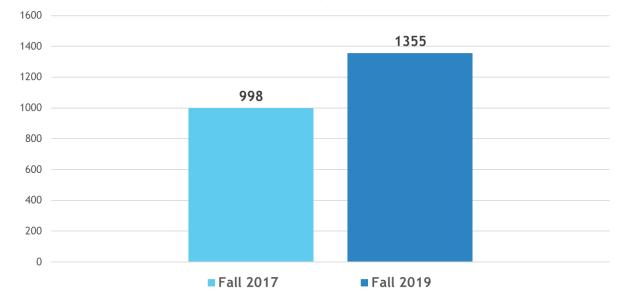
Math Enrollments: The enrollment count for transfer-level math increased from 1447 in Fall 2017 to 2669 in Fall 2019, an 84% increase.

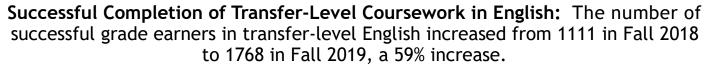


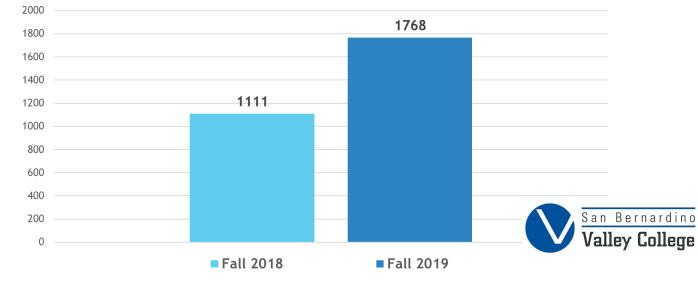
English Enrollments: The enrollment count for transfer-level English increased from 1704 in Fall 2018 to 3027 in Fall 2019, a 77% increase.



Successful Completion of Transfer-Level Coursework in Math: The number of successful grade earners in transfer-level English increased from 998 in Fall 2017 to 1355 in Fall 2019, a 35.7% increase.

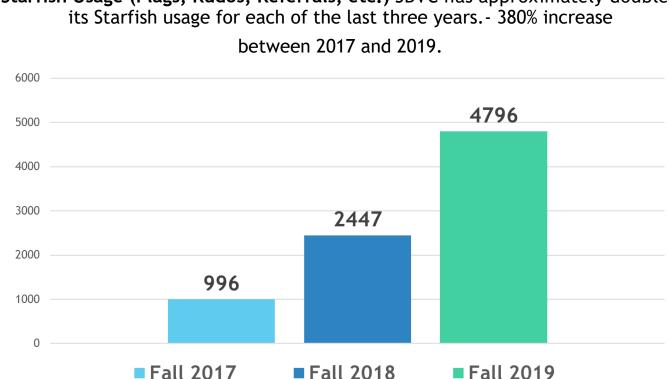






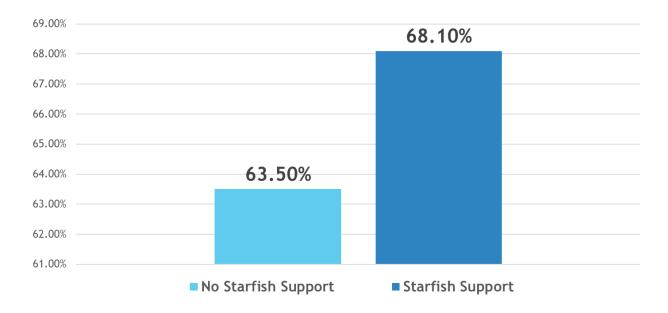


Starfish Research




Starfish Usage (Flags, Kudos, Referrals, etc.) SBVC has approximately doubled

Success Rates by Starfish Usage among African-American and LatinX Students in 2018-2019: African-American and Latinx students achieved significantly higher success rates when their instructors used Starfish.



English Enrollments: The enrollment count for transfer-level English increased from 1704 in Fall 2018 to 3027 in Fall 2019, a 77% increase.



Successful Completion of Transfer-Level Coursework in Math: The number of successful grade earners in transfer-level English increased from 998 in Fall 2017 to 1355 in Fall 2019, a 35.7% increase.

